42

Evidence for a heterotrophic subtropical northeast Atlantic

Abstract-The mean (±SE) depth-integrated gross production (P) of 2,600 \pm 271 mg O₂ m⁻² d⁻¹ derived from a compilation of data from nine cruises conducted between 1991-2000 in the subtropical NE Atlantic was found to be significantly lower (t-test, P = 0.005, N = 33) than the mean (\pm SE) community respiration (R) of 3,821 \pm 276 mg O₂ m⁻² d-1. Two-thirds of the stations investigated were heterotrophic, and the P/R ratio of the communities tended to increase as P increased, such that communities where $P < 3,000 \text{ mg O}_2 \text{ m}^{-2}$ d-1 tended to be heterotrophic. The tendency for R to exceed P (P/R < 1.0) was statistically significant (Wilcoxon ranked sign test, P < 0.05) in the upper and deep layers of the photic zone, with an overall balance between P and R at intermediate depths. These results provide evidence that the subtropical NE Atlantic is a heterotrophic ecosystem, where planktonic communities respire more organic carbon than they produce, thereby acting as net sources of CO₂.

The present debate on the role of planktonic communities in the oligotrophic ocean as carbon sources (i.e., heterotrophic, del Giorgio et al. 1997; Duarte and Agustí 1998; Duarte et al. 1999) or sinks (i.e., autotrophic. Williams 1998; Williams and Bower 1999) is flawed by the limited observational set available for any one oligotrophic oceanic province (Duarte et al. 1999; Williams and Bower 1999). Hence, heterotrophy could be a transient phenomenon rather than the dominant state of oligotrophic oceanic ecosystems (del Giorgio et al. 1997; Williams 1998). We have compiled estimates derived from studies in nine cruises conducted between 1991 and 2000 (Table 1) of planktonic gross production (P) and community respiration (R) that provide compelling evidence for heterotrophy (R > P) in the photic layer of the subtropical NE Atlantic.

Net community production (NCP), community respiration (R), and gross production (P) were determined by oxygen evolution (Strickland 1960) at two to seven depths. depending on cruises, from surface to below the 1% surface irradiance (40 m in upwelling waters, 75 to 100 m in open ocean waters). At each station, seawater samples were collected with a conductivity-temperature-depth (CTD) rosette system equipped with 24-L Niskin bottles. Samples were carefully siphoned using a silicone tube from Niskin bottles into four to eight replicate time-zero, dark, and light 125-ml BOD bottles. Light bottles were incubated in situ or in temperature-controlled incubators simulating the in situ irradiance from dawn to dusk. Dark bottles were kept in temperaturecontrolled water baths $(\pm 0.1^{\circ}C)$ at in situ temperature for 24 h. Dissolved oxygen was measured by the Winkler technique, following the recommendations of Carrit and Carpenter (1966), Bryan et al. (1976), and Grasshoff et al. (1983). The entire contents of the bottle were titrated in about 3 min. The titration was controlled by an automated system, with colorimetric endpoint detection (Williams and Jenkinson 1982) or redox endpoint detection (Oudot et al. 1988). The average precision achieved in replicates samples ranged from 0.05 to 0.12 among cruises. R was estimated from the difference in oxygen concentration between the time-zerd and dark bottles. Net community production on a daily basis was estimated as the difference between the light and timezero bottles, corrected for respiration during the night. Gross production was calculated as the sum of net community production and respiration. We tested the effect of the long 24h incubations conducted over the estimates of P and R by testing for differences between P estimates derived from 12versus 24-h estimates and by examining R at intervals of 4, 8, 12, and 24 h. Results from these experiments provided no evidence of altered rates in the 24-hr incubations used here. which was consistent with previous results for P in the area (Marañón et al. 2000). The data set contained estimates of depth-integrated community metabolism for 33 stations (≥ 4 depths) and an additional 147 estimates of volumetric community metabolism in surface and deep chlorophyll a maximum waters (Table 1).

The estimates of gross production yield a significantly lower (t-test, P = 0.005, N = 33) mean (\pm SE) areal P of 2,600 \pm 271 mg O₂ m⁻² d⁻¹ compared to the mean (\pm SE) R of 3,821 \pm 276 mg O₂ m⁻² d⁻¹ within the photic layer of the subtropical NE Atlantic (P/R ratio = 0.68), which also holds for the data collected in each of the individual years comprised in the data set. Two-thirds of the stations investigated were heterotrophic (Fig. 1), with a tendency for the P/R ratio of the communities to increase as P increased, as described by the fitted regression equation

log P/R = $-3.9 \div 1.12(\pm 0.12)\log P (mg O_2 m^{-2} d^{-1})$ (R² = 0.72, P < 0.00001, N = 33).

Communities where $P < 3,000 \text{ mg O}_2 \text{ m}^{-2} \text{ d}^{-1}$ tended to be heterotrophic (i.e., P/R < 1, Fig. 2). The analysis of a larger (N = 147) data set on volumetric community metabolism confirmed the general tendency for R to exceed P (89% of the estimates) at different depths in the water column (Fig. 3). The tendency for R to exceed P (P/R < 1.0) was statistically significant (Wilcoxon ranked sign test, P < 0.005) in the upper and deep layers of the photic zone, with an overall balance between P and R at intermediate depths (Fig. 3).

The results presented portray the subtropical NE Atlantic as a heterotrophic ecosystem, where planktonic communities respire more organic carbon than they produce, thereby acting as net sources of CO₂. This conclusion is consistent with previous indications, derived from limited data sets. of an excess organic carbon demand relative to consumption in this area (Hernández-León et al. 1999; Agustí et al. in press). The values reported here do not represent, however, a time series, so the metabolic balance at the annual time scale remains unresolved. The seasonality of primary production in the area is, however, relatively well known and is characterized by a winter (late January-February) bloom (De León

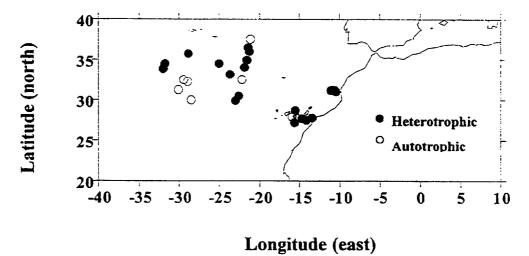


Fig. 1. The distribution of heterotrophic and autotrophic depth-integrated planktonic metabolism in stations studied in 1991, 1992, 1995, 1998, 1999, and 2000 in the subtropical NE Atlantic.

and Braun 1973; Davenport et al. 1999; Pacheco and Hernández-Guerra 1999; Arístegui et al. in press). The cruises conducted did not include this time of the year, so that it is possible that the annual metabolic balance of the region is more balanced than indicated by our results (cf. Sherr and Sherr 1996). A time series of community metabolism on the Canary coast has, however, indicated that the phytoplankton bloom, although associated with a period of net autotrophic metabolism, does not suffice to compensate the organic carbon deficit during the rest of the year (Arístegui et al. in press), so that the metabolic balance of the planktonic community remains heterotrophic at the annual time scale. This conclusion is further supported by the consideration that the climatological area-weighted mean P for the subtropical NE Atlantic (≈600 mg C m⁻² d⁻¹ for a composite of the Northeast Atlantic Subtropical Gyre and the Canary Coastal Current provinces in Longhurst et al. [1995]), somewhat lower than the mean P, calculated assuming a photosynthetic quotient (PQ) of 1, in our data set (975 mg C m⁻² d⁻¹), is well below the threshold of P ($\leq 1,125 \text{ mg C m}^{-2} \text{ d}^{-1}$) where the communities sampled were found to be heterotrophic. Yet, the problem of integrating from the daily time scales con-

Table 1. Summary of cruises and the stations occupied in the NE subtropical Atlantic.

Date	Stations occupied (No.)	Depths sampled (No.)
Mar 1991	2	4
Sep-Oct 1992	7	6
Mar 1995	35	2
Nov 1995	6	2
Aug 1998	7	4
Apr 1999	12	4
Aug 1999	4	6
Oct 1999	2	1
Mar 2000	4	1-4

forming the empirical base for this study to longer time scales should be best addressed by the use of alternative approaches, such as oxygen and carbon mass balances which would—if in agreement with our results—strengthen the conclusions reached here. The use of alternative ap proaches to the use of in vitro oxygen fluxes to test the findings reported here is necessary because of possible changes in the rates during the incubations, although not detected here, which may lead to an overestimation of I. (e.g., Bender et al. 1999).

Our analysis, similar to previous studies (del Giorgio e' al. 1997; Duarte and Agustí 1998; Williams 1998; Duarte ei al. 1999; Williams and Bower 1999), does not include respiration by metazoans and plankton in the ocean's interior. suggesting that the extent of heterotrophy in the subtropica' NE Atlantic should be even greater than indicated here

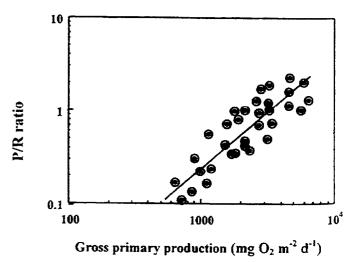


Fig. 2. The relationship between the ratio of depth-integrated plankton community respiration and production (P/R) and the depth-integrated gross production (P) in the subtropical NE Atlantic The solid line represents the fitted regression equation.

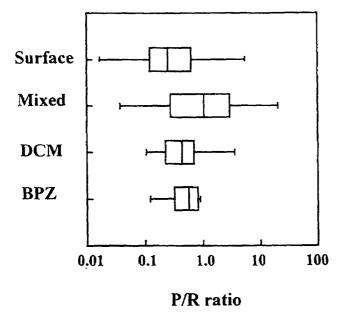


Fig. 3. The distribution of the P/R ratio at different depths in the subtropical NE Atlantic. Surface (~ 5 m), mixed (30-50 m). deep chlorophyll *a* maximum (DCM, 50-110 m), and bottom of photic layer (BEZ, the depth receiving 1% of the surface irradiance [60-130 m]). The boxes enclose the 25 and 75% percentiles of the data, the central line represents the median, and the bars encompass 95% of the data.

Metazoan zooplankton, in particular, have been found to respire an equivalent to 7.4% of the primary production in the area studied (Hernández-León et al. 1999), which should enhance the heterotrophy of the system. Provided the mean vertically integrated P/R ratio in the data set and an annual primary production of 1.14 Pg C in the 5.26 10⁶ km² covered by the subtropical NE Atlantic (Northeast Atlantic Subtropical Gyre and Canary Coastal Current provinces in Longhurst et al. [1995]), we calculate (assuming PQ = respiratory quotient = 1) a conservative annual CO₂ release of about 0.5 Pg C yr⁻¹ by the planktonic community.

The organic carbon needed to support the net CO₂ production of planktonic communities in the subtropical NE Atlantic must be supplied by lateral inputs from the productive, upwelling areas in the NW African coast and atmospheric deposition. Robust evidence for the presence of significant lateral inputs of organic carbon to the subtropical NE Atlantic has been derived from the analysis of sediment trap arrays (Fisher et al. 1996). Upwelling filaments, stretching offshore from the productive NW African coast to the open ocean. have been shown to be effective mechanisms to transfer organic carbon laterally to the subtropical NE Atlantic (Arístegui and others 1997; Barton et al. 1998: Pacheco and Hernández-Guerra 1999). In addition, the subtropical NE Atlantic is known to be the province of the ocean with the highest atmospheric deposition (Barton et al. 1998), although the organic carbon delivered in this form remains to be quantified. This analysis provides evidence for a dominance of heterotrophy in the subtropical NE Atlantic and confirms the conclusion that the biota of oligotrophic oceanic systems af-

Notes

fected by allochthonous inputs of organic matter act as CO₂ sources.

Carlos M. Duarte and Susana Agustí

Instituto Mediterráneo de Estudios Avanzados (IMEDEA) CSIC-Universitat de les Illes Balears Calle Miquel Marqués, 21 07190 Esportas (Baleares), Spain

Javier Arístegui

Universidad de Las Palmas de Gran Canaria Departamento de Biologia, Facultad de Ciencias Del Mar Apartado Postal 550 Las Palmas de Gran Canaria, Spain

Natalia González and Ricardo Anadón

Deptartamento Biología de Organismos y Sistemas Laboratorio de Ecología Universidad de Oviedo 33071 Oviedo, Spain

References

- AGUSTÍ, S., C. M. DUARTE, D. VAQUÉ, M. HEIN, J. M. GASOL, AND M. VIDAL. In press. Food web structure and elemental (C, N and P) fluxes in the Eastern tropical North Atlantic. Deep-Sea Res.
- ARISTEGUI, J., S. HERNANDEZ LEON, M. F. MONTERO, AND M. GÓMEZ. In press. The seasonal planktonic cycle in coastal waters of the Canary Islands. Scientia Marina.
- AND OTHERS. 1997. The influence of island generated eddies on chlorophyll distribution: A study of mesoscale variation around Gran Canaria. Deep Sea Res. 44: 71-96.
- BARTON, E. D., AND OTHERS. 1998. The transition zone of the Canary Current upwelling region. Prog. Oceanogr. 41: 455-504.
- BENDER, M., J. ORCHARDO, M.-L. DICKSON, R. BARBER, AND S. LINDELY. 1999. In vitro O₂ fluxes compared with ¹⁴C production and other rate terms during the JGOFS Equatorial Pacific. Deep-Sea Res. II 46: 637-654.
- BRYAN, J. R., J. P. RILEY, AND P. J. LEB. WILLIAMS. 1976. A procedure for making precise measurements of oxygen concentration for productivity and related studies. J. Exp. Mar. Biol. Ecol. 21: 191-197.
- CARRIT, D. E., AND J. H. CARPENTER. 1966. Comparison and evaluation of currently deployed modifications of the Winkler method for determining dissolved oxygen in seawater: A NAS-CO Report. J. Mar. Res. 24: 287-318.
- DAVENPORT, R., S. NEUER, A. HERNÁNDEZ-GUERRA, M. J. RUEDA, O. LLINÁS, G. FISHER, AND G. WEFER. 1999. Seasonal and interannual pigment concentration in the Canary Islands region from CZCS data and comparison with observations from the ESTOC. Int. J. Remote Sens. 20: 1419-1433.

Acknowledgments

We thank A. Hernández-Guerra, E. Marañón, and two anonymous reviewers for useful advice; G. Carreras, P. Satta, L. Viesca, and B. Casas for assistance with the analyses; P. Schlittenhardt and T. Platt for inviting J. A. to join the *Hudson* cruise; and the commanders and crews of the research vessels for assistance.

The research reported herein was derived from cruises on board R/V *Hespérides, Garcia del Cid.* and *Hudson*, within the projects LATITUD I and II (AMB94-0739, MAR98-1676-E) and PB88-0436, funded by the Spanish Commission of Science and Technology, and cruises Azores I and II of the CANIGO project (MAS3-CT96-0060), funded by the MAST III program (CE).

© Universidad de Las Palmas de Gran Canaria.Biblioteca Universitaria. Memoria Digital de Canariss, 2004

- DE LEÓN, A. R., AND J. G. BRAUN. 1973. Ciclo anual de la produccion primaria y su relación con los nutrientes en aguas Canarias. Bol. Inst. Esp. Ocean. 167: 1-24.
- DEL GIORGIO, P. A., J. J. COLE, AND A. CIMBLERIS. 1997. Respiration rates in bacteria exceed plankton production in unproductive aquatic systems. Nature 385: 148-151.
- DUARTE, C. M., AND S. AGUSTÍ. 1998. The CO. balance of unproductive aquatic ecosystems. Science 281: 234-236.
- , _____, P. A. DEL GIORGIO, AND J. J. COLE. 1999. Is the open ocean heterotrophic? Science 284: 1735b. FISHER, G., S. NEUER, AND G. WEFER. 1996. Short-term sedimen-
- FISHER, G., S. NEUER. AND G. WEFER. 1996. Short-term sedimentation pulses recorded with a fluorescence sensor and sediment traps at 900-m depth in the Canary basin. Limnol. Oceanogr. 41: 1354–1359.
- GRASSHOFF, K., M. EHRHARDT, AND K. KREMLING. 1983. Methods of seawater analysis. Verlag Chemie.
- HERNÁNDEZ-LEÓN, S., AND OTHERS. 1999. Large-scale and mesoscale distribution of plankton biomass and metabolic activity in the northeastern Central Atlantic, J. Oceanogr. 55: 471-482.
- LONGHURST, A., S. SATHYENDRAMATH, T. PLATT, AND C. CAVERHILL. 1995. An estimate of global primary production in the ocean from satellite radiometer data. J. Plankton Res. 17: 1245-1271.
- MARANÓN, E., P. HOLLIGAN, M. VARELA, B. MOURINO, AND A. J. BALE. 2000. Basin-scale variability of phytoplantkon biomass, production and growth in the Atlantic Ocean. Deep-Sea Research I 47: 825-857.

- OUDOT, C., R. GERARD, P. MORIN, AND I. GNINGUE. 1988. Precise shipboard determination of dissolved oxigen (Winkler procedure) for productivity studies with a commercial system. Limnol. Oceanogr. 33: 146-150.
- PACHECO, M. M., AND A. HERNÁNDEZ-GUERRA. 1999. Seasonal variability of recurrent phytoplankton pigment patterns in the Canary Island area. Int. J. Remote Sens. 20: 1405-1418.
- SHERR, E. B., AND B. F. SHERR. 1996. Temporal offset in oceanic production and respiration processes implied by seasonal changes in atmospheric oxygen: The role of heterotrophic microbes. Aquat. Microb. Ecol. 11: 91-100.
- STRICKLAND, J. D. H. 1960. Measuring the production of marine phytoplankton. Bull. Fish. Res. Board Can. 122: 1-172.
- WILLIAMS, P. J. LEB. 1998. The balance of plankton respiration and photosynthesis in the open ocean. Nature 394: 55-57.
- AND D. G. BOWER. 1999. Determination of organic carbor balance in the oceans from field observations—a re-evaluation Science 284: 1735a.
- AND N. W. JENKINSON. 1982. A transportable microprocessor-controlled precise Winkler titration suitable for field station and shipboard use. Limnol. Oceanogr. 27: 576–584.

Received: 29 May 2000 Amended: 20 November 2000 Accepted: 20 November 2000

ces tior 00(00(00(

Universidad de Las Palmas de Gran Canaria.Biblioteca Universitaria. Memoria Digital de Canarias, 2004

Limnol. Oceanogr., 46(2), 2001, 428–435 \odot 2001, by the American Society of Limnology and Oceanography. Inc

The heterotrophic bacterial response during a mesoscale iron enrichment experiment (IronEx II) in the eastern equatorial Pacific Ocean

Abstract—The response of the heterotrophic bacterial community to iron addition was determined during the mesoscale iron-enrichment experiment conducted in the eastern equatorial Pacific during May-June 1995 (IronEx II). Bacterial abundance and ³H-leucine incorporation rates were measured for samples collected from the middle of the mixed layer (15 m) over the course of the iron-induced phytoplankton bloom and its decline. Bacterial abundance and productivity increased 1.7- and threefold, respectively, compared to un-enriched waters. Specific growth rates of heterotrophic bacteria increased three- to fourfold. These results demonstrate that iron addition to this high-nitrate, low-chlorophyll region affects both autotrophic and heterotrophic microorganisms and that bacterial carbon demand can be potentially met by the fivefold increase in photosynthetic productivity in the mixed layer.

Over the last decade, considerable effort has been directed toward understanding the relationship between phytoplankton productivity and the availability of iron, particularly as the reason for the lack of significant autotrophic growth in high-nitrate, low-chlorophyll (HNLC) regions of the open ocean. The results of iron enrichment incubation experiments conducted in the subarctic North Pacific (e.g., Martin and Fitzwater 1988), equatorial Pacific Ocean (e.g., Martin et al. in the south of Australia (Boyd et al. 2000), strongly suppor the idea that phytoplankton growth in HNLC areas are lim ited, at least in part, by the availability of Fe. These studie have focused primarily on the phytoplankton response to a alleviation of Fe deficiency, presumably because of the cru cial role of Fe in photosynthesis, chlorophyll synthesis, an nitrate assimilation. Heterotrophic bacteria have been les studied despite their numerical dominance in oligotrophi waters (e.g., Fukuda et al. 1998) and their importance in th cycling of carbon and nutrients, including iron (Tortell et a 1996). The few studies examining iron limitation of heterc trophic bacterial communities have reached contradictor conclusions, and the relative importance of iron versus dis solved organic matter in controlling the rates of bacteria growth in HNLC regions is still unclear.

Previous incubation experiments in Fe-depleted region have suggested that Fe enrichment may affect heterotrophi bacteria, either directly by the alleviation of Fe limitation c indirectly through the effects of enhanced phytoplankto growth and the increased supply of dissolved organic matter suitable for bacterial utilization. During experiments cor ducted in the coastal Southern Ocean (Gerlache Strait). Palulski et al. (1996) found that Fe enrichment increased bot heterotrophic bacteria abundance and cell-specific growt